

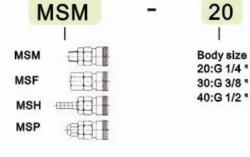
Quick Release Couplings

Sockets:

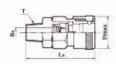
How to Order



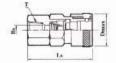
MSM (Male thread type)



MSF (Female thread type)

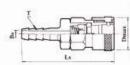


Time	Thread	Dime	(mm)	
Туре	Thread	Ls	Dmax	Bs
MSM-20	G 1/4"	55.5	Ф25	Φ7.5
MSM-30	G 3/8"	57.5	ф25	φ7.5
MSM-40	G 1/2"	59.5	Ф25	Φ9



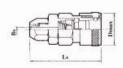
-	Thomas	Dimensions(mm)		
Туре	Thread	Ls	Dmax	Bs
MSF-20	G 1/4"	52.5	ф25	φ7.5
MSF-30	G 3/8"	54.5	ф25	ф7.5
MSF-40	G 1/2"	54.5	ф25	Φ9

MSH (Barb type)



Туре	11	Dimensions(mm)			
	Hose	Ls	Dmax	Bs	
	MSH-20	5/16" Hose	72.5	Ф25	Φ5
	MSH-30	3/8" Hose	76.5	ф25	ф7.5
	MSH-40	1/2" Hose	78.5	№26/30	Φ9

MSP (Nut fitting type)



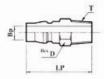
Туре	Aladuba	Dimensions(mm)		
	Airtube	Ls	Dmax	Bs
MSP-20	5×8	56.5	ф25	Φ4
MSP-30	6.5×10	58	ф26	Φ5
MSP-40	8×12	59	Ф26	Φ6

Plugs:

How to Order

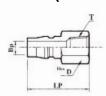


MPM (Male thread type)



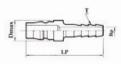
Туре	Thread	Dimensions(mm)		
		Lp	Hex.D	Вр
MPM-20	G 1/4"	41	He-17/16.2	φ7.5
MPM-30	G 3/8"	43	Ho-17/19.6	ф7.5
MPM-40	G 1/2"	46	Ha-21/42.2	ф7.5

MPF (Female thread type)



T	Thread	Dimensions(mm)		
Туре		Lp	Bec.D	Вр
MPH-20	G 1/4"	38	Har-17/16.2	φ7.5
MPH-30	G 3/8"	41	Har 21/24.2	ф7.5
MPH-40	G 1/2"	43	Hu-26/30	ф7.5

MPH (Barb type)



Туре		Dimensions(mm)		
	Hose	Lp	Dmax	Вр
MPH-20	5/16" Hose	58	Ф16	Φ5
MPH-30	3/8" Hose	62	ф16	ф7.5
MPH-40	1/2" Hose	64	Ф18	φ7.5

MPP (Nut fitting type)



Туре	Air tube	Dimensions(mm)		
		Lp	Hes-D	Вр
MPP-20	5×8	42.5	™.14/16.2	Φ4
MPP-30	6.5×10	44.5	™16/18.2	Φ5
MPP-40	8×12	45	™.17/16.2	Φ6